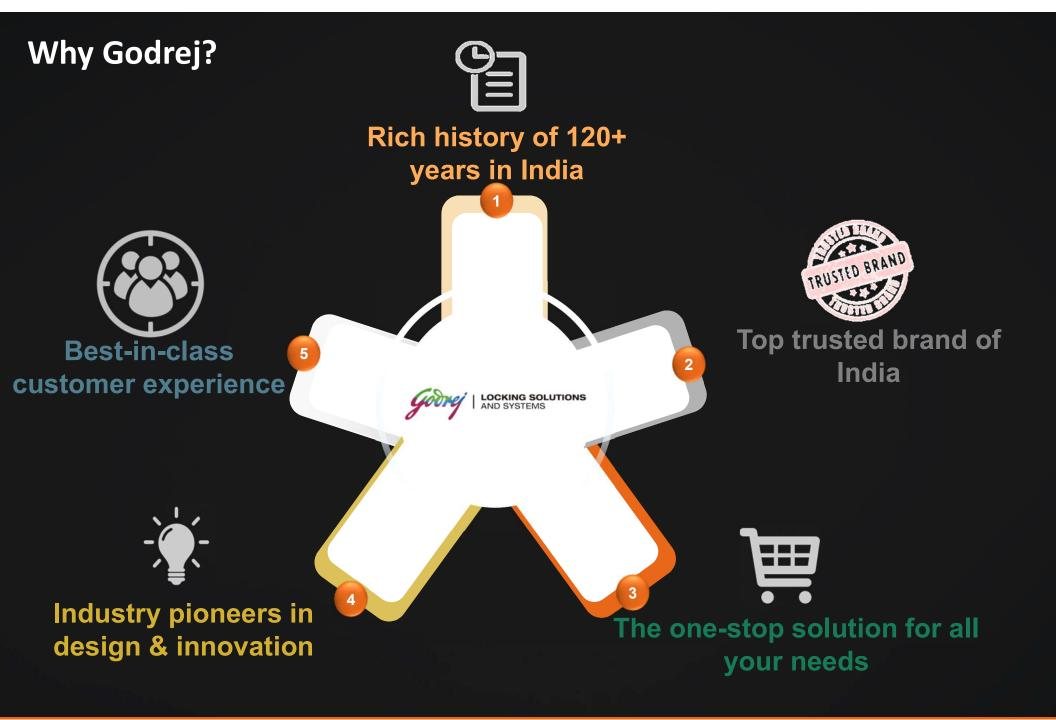


## Godrej Glass Hardware



Glass hardware that stands for quality as well as durability





### Our journey started in 1897



#### 1897

Ardeshir Godrej, our founder, started his business empire with lock manufacturing



#### 1995

We made our first washing machines



#### 1918

We launched the first soap in the world without animal fat...



#### 2008

We manufactured components for Chandrayaan-1, India's first unmanned mission to the moon



1923

We made our first almirah – Solid, big and built to last



#### 2010

First time in world

– Mechatronix locking system



1958

We made our 1st refrigerator



#### 2012

Launch of Astro

– Setting new Benchmark

## Today, brand Godrej recognized amongst top 10 brands

Interbrand Best Indian Brand 2019

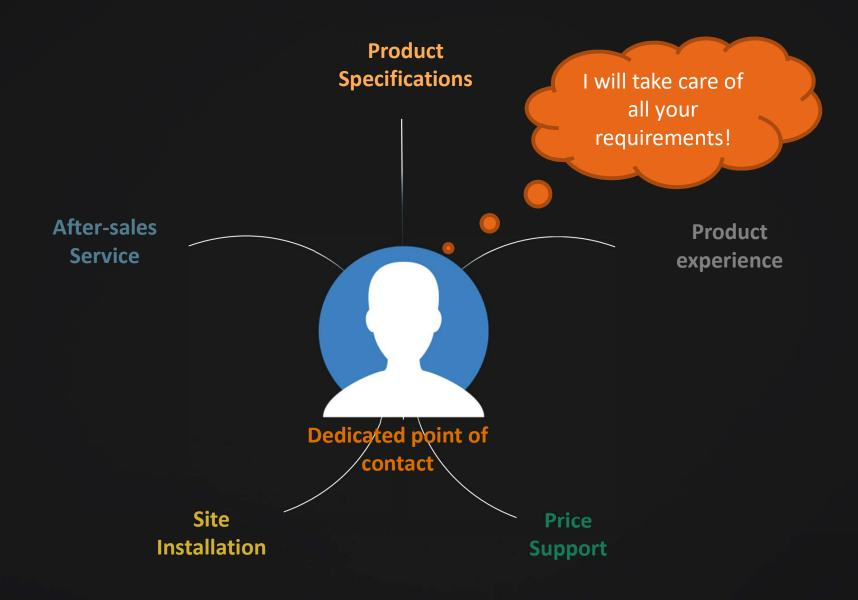
o1	Reliance	os airtel	04 DFC BANK	OS LIC	os SBI	Infosys*	® Mahindra
6% ₹ 787,22 bn	12% ₹ 428.36 bn	-13% ₹ 322,35 bn	14% ₹ 299.63 bn	9% ₹ 280,95 bn	3% ₹ 256,20 bn	5% ₹ 243_87 bn	9% ₹ 183,89 bn
09	10 <i>Goody</i> 6% 1 188,97 bn	11 SMARUTI M \$ SUZUKI 13% 154,96 bn	12  LARSEN & TOUBRO  8%  7 149,91 bn	13 18% € 137.28 bn	14 wipro)	15 AXIS BANK 5% 110,91 bn	ROYAL ENFIELD 20%
17 Hero 13% ₹ 95.06 bn	18	19 FTC Limited -5% € 87.96 bn	20 asianpaints 10% ₹ 68.10 bn	21 alumand ongc -4% € 64.53 bn	22 TANISHQ 21% ₹ 58.81 bn	23  ### 3ffm #sflert Blank of Baroda  8%  556,70 bn	24 ZEE 13% ₹ 54.22 bn
25 <b>kotak</b> * 19% 150,76 bn	26 <i>UltraTech</i> 9% t 47,16 bn	27 Dabur 8% ¢ 46,19 bn	28 adani 4% ¢ 40,43 bn	29  BRITANNIA  15%  37.60 bn	30  purpobacilional bank  13% 13% 32.56 bn	Indusind Bank 12% (31.59 bn	32 YES BANK 4% € 27.43 bn
BIG BAZAAR Water with breath NEW 126,86 bn	34 ASHOK LEYLAND 16% ₹ 23,11 bn	35 14% ( 22,90 bn	36 KINGFISHER -3% € 22,56 bn	DAMart NEW%	Union Bank	XANSAI NEROLAC PARTITION NEW%	Ambuja Cement 13%







## We are strongly committed to delivering best in class customer experience





## Not just locks – we have solutions for all your needs!

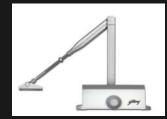
#### One-stop solution






Locks

**Automatics** 









Kitchen Fittings

1897

Railings

Door Accessories

Furniture Fittings









**TODAY** 



## We are experts at providing solutions for a wide range of applications

Illustrative Range of Applications

Healthcare	Hospitality	Commercial	Residential
Main entrance	Main entrance	Main entrance	Main Door
Laboratories	Main door	Retail showroom	Internal Door
Common office areas	Interconnecting door	Small Shops	Bathroom Door
Shower Cubicles	Office door	Common Areas	Common areas
Floor Spring	Spider Fitting	Automatic door	Club House, etc.
Pull handle	Manual Sliding System	Patch fitting door	Shower Cubicle
	Shower Cubicle		Entrance Façade



## We have a strong reference portfolio across product categories

Floor Spring	Spider Fittings	Godrej Locks	Automatic Door
SBI Bank HQ IIT, Kharagpur	Ambedkar Bhawan, Delhi Elevate, Hyderabad Sahej Realty Mall, Orissa Laxmi Gayatri Hospital, Hyderabad	<ul> <li>Lodha, Omkar</li> <li>Ramprastha, M3M</li> <li>Puravnkara, Mantri</li> <li>Ambuja, Ideal, Mani</li> <li>IOCL, HPCL, BPCL</li> </ul>	<ul> <li>CocaCola, Orissa</li> <li>Tata Primanti, Delhi</li> <li>AIMS hospital, Delhi</li> <li>Gems School, Kochi</li> <li>Uniwood commercial office, Mumbai</li> </ul>
Pull Handles	Railings	Door Closers	Shower Cubicle
Jharkhand Medical college  KMV project, Hyd  WB medical college	<ul><li>Jharkhand Assembly</li><li>Guwahati High Court</li><li>Tripura High Court</li><li>Gangtok Secretariat</li></ul>	<ul> <li>Indian Railways</li> <li>Sattva Project, Hyd</li> <li>L&amp;T High rise, BBSR</li> <li>BITS Pilani, Goa</li> </ul>	<ul> <li>Godrej Trees, Mumbai</li> <li>Xavier's University, BBSF</li> <li>Shapoorji Park west, Bangalore</li> </ul>

**Assam Secretariat** 



Now, let us tread on a journey into our product portfolio...



## One Stop Solution

Patch Fittings

**Pull Handle** 

Floor spring

**Door Automatic** 



**Spider Fittings** 

Railings

**Sliding System** 

**Shower Fittings** 









Turnkey solutions supported by Installation & after sales service

## Patch Fittings



## **Patch fittings**



Top patch



Bottom Patch



**Bottom Lock Patch** 



Top patch with pivot and L -arm



Over panel patch with pivot



L connect patch



Square connect patch



Pivot plate



## **Kurve patch fittings**



Top patch



Bottom patch



Bottom lock patch



Connector patch GCP 640



L-connect patch with pivot



L-connect patch with stopper



L-connect patch



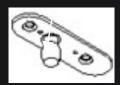
Side connector patch




## **Patch Fittings: Applications**



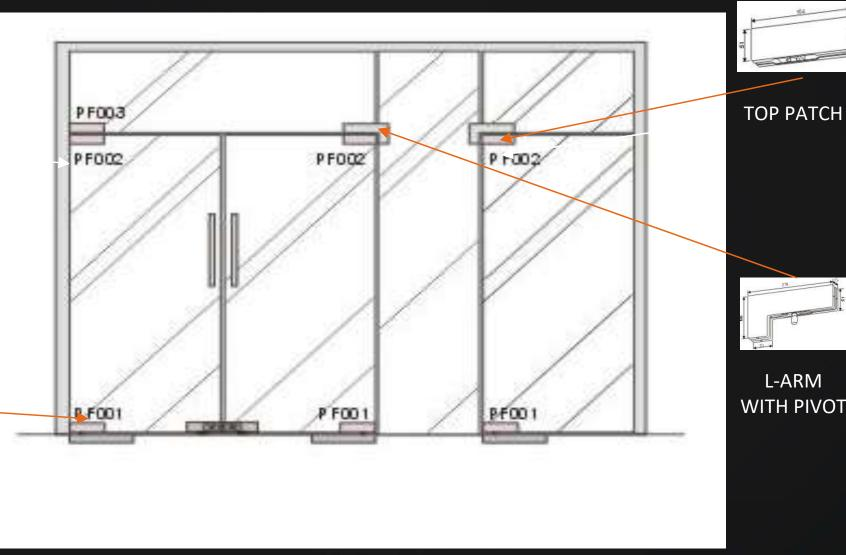
TOP PATCH WITH PIVOT



TOP PIVOT PLATE



**BOTTOM PATCH** 







WITH PIVOT



## **Patch Fittings: Glass Combo**



Code	Combo Description
4370	D60 - Floor spring combo without lock patch
4371	D60 - Floor spring combo with lock patch
5745	D80 - Floor spring combo without lock patch
5652	D80 - Floor spring combo with lock
4607	D100 - Floor spring combo without lock patch
4608	D100 - Floor spring combo with lock patch

## **Pull Handles:**



#### H-TYPE HANDLES

SIZE (mm)	PRODUCT CODE	BAAN CODE	А	В	С	D	Ε
300 X 25	7267	LKYHPH300	300	212	25	58	29
325 X 25	7268	LKYHPH325	325	240	25	58	29
425 x 25	7269	LKYHPH400	425	375	25	58	29
600 X 25	7270	LKYHPH600	600	455	25	58	29
457 X 32	7271	LKYHPH457	457	305	32	70	36
600 X 32	7272	LKYHPH600	600	480	32	70	36
840 X 32	7273	LKYHPH840	840	480	32	70	36
900 X 32	7274	LKYHPH900	900	480	32	70	36
425 x 25	7535	LKYLPD4CF	425	322	25	63	28

SS304 D type Pull Handles

### SS304 H type Pull Handles



Product code	7261	Product code	7264
Baan code	LKYDPH200	Baan code	LKYDPH400
Product code	7262	Product code	7265
Baan code	LKYDPH300	Baan code	LKYDPH450
Product code	7263	Product code	7266
Baan code	LKYDPH350	Baan code	LKYDPH600

#### D-TYPE HANDLES

SIZE (mm)	PRODUCT CODE	BAAN CODE	Α	В	С	D
200 X 22	7261	LKYDPH200	200	22	80	29
300 X 25	7262	LKYDPH300	300	25	80	29
350 X 25	7263	LKYDPH350	350	25	80	29
400 X 25	7264	LKYDPH400	400	25	80	29
450 X 25	7265	LKYDPH450	450	25	80	29
600 X 32	7266	LKYDPH600	600	32	80	36



## Floor Springs



## **Floor Spring: Features and Technical Information**

Floor Springs	Max Door width	Max Door weight	Power size	Closing moment	Life cycles Tested	Certification & USP
D60	900mm	60Kg	2	22Nm	1 Lakh	Preferred for wooden doors
D80	950mm	80 Kg	2	22 Nm	1 Lakh	Durable and sturdy model in an affordable price
D100	1050mm	100 kg	3	22 Nm	5 Lakh	Heavy duty application
D120	1250mm	120 kg	4	33 Nm	5 Lakh	Durable and sturdy model for heavy duty application
D150	1300mm	150 kg	4	33 Nm	5 Lakh	Durable and sturdy model for heavy duty application
D60		D80		D100	D	120 D150













## FR Floor Spring: Features & Technical Information

Floor Springs	Max Door width	Max Door weight	Power size	Closing moment	Life cycles Tested	Certification & USP
B803	1000mm	80 Kg	3	25 Nm	5 Lakh	CE Certified Fire rated Series
B804	1100mm	100 kg	4	33 Nm	5 Lakh	CE Certified Fire rated Series



For wooden & Aluminium Frame door





## Spider Fittings



## **Spider Fittings**



4 Way Spider with Fin



4 Way Spider without Fin



2 Way Spider with Fin 90º



One way Spider for wall



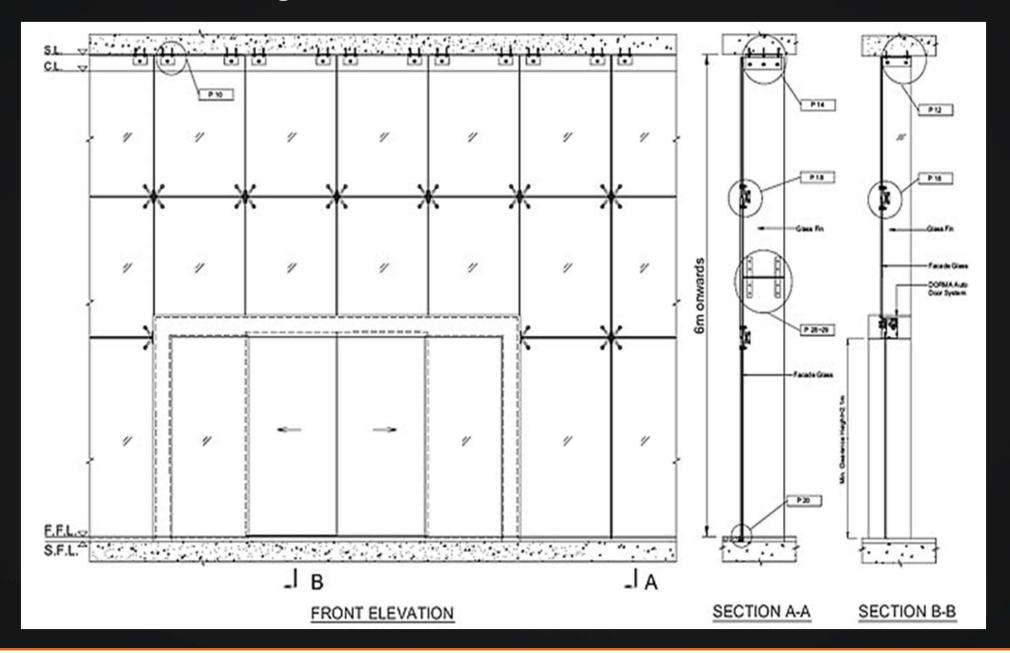
2 Way Spider without Fin 90º



2 Way Spider without Fin 180º



## **Technical Drawing**





## **Routels & Holders for Spider Fittings**



Articulate routel



Fixed routel Counter Sunk



Fixed routel



Holder for without fin spider (MS)



Holder for without fin spider (SS316)

#### **Routels Features:**

- Counter sunk head bolt
- Teflon washer to prevent glass damage
- Adjustable up to 15mm façade thickness
- SS 316 material which makes fitting corrosion resistant
- Available in matt and chrome finish

#### **Holder Features:**

- Ensure proper gripping of without fin spiders
- Bottom part MS for welding compatibility with MS structure
- Top part stainless steel for better aesthetics (SS 304)
- Available in matt and chrome finish

### **Splice Plates**









Splice plate 200

**Splice plate 250** 

**Splice plate 300** 

**Splice plate 400** 

#### **Features:**

- Splice plate 200mm/ 250 mm/ 300 mm/ 400 mm
- Two/ Three/ Four point holding with each fin part
- Teflon washer to prevent damage to glass
- SS 304 material which makes fitting corrosion resistant
- Available in matt and chrome finish



### **Fin Plates**











Fin plate 200

Fin plate 250

Fin plate 300

Fin plate 350

Fin plate 400

#### **FEATURES:**

- Three point holding of fin
- Elongated holes allows installation flexibility
- Teflon washer to prevent damage to glass
- Flat base to hold strongly with floor or ceiling
- SS 304 material which makes fitting corrosion resistant
- Available in matt and chrome finish



## Shower Cubicle



## **Shower Cubicle Fittings- Applications**



















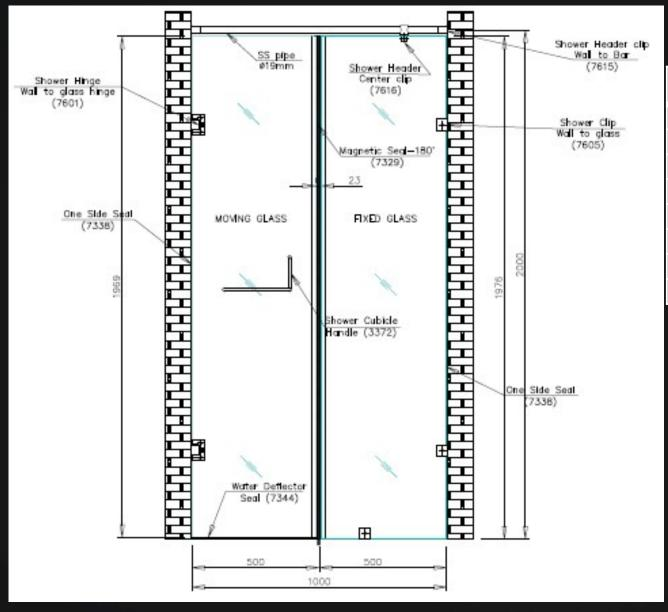








## **Shower Cubicle: BOQ & KLD details**



Item Description	Code	Qty
Glass Hinge - Wall to Glass	7601	2
Glass Clip - Wall to Glass	7605	3
Shower Cubicle Handle - D type	3372	1
Magnetic Seals 180 Degree 8mm	7327	2
Water deflector Seal for 8mm	7342	1
One side seal (soft) for 8mm	7336	1
Shower Header Clip - Wall to Bar	7615	2
Shower Header Bar - Centre Clip	7616	1



## Automatic Door Operator



### **Door Automatic Products**



ST-20 (Ceiling mount, box type)



**ST-25D** 

ST-25 (Wall mount, box type)

1 Million Cycles Tested





Available For Single Door & Double Doors (2m, 4.2m, 5.2m & 6.2m)

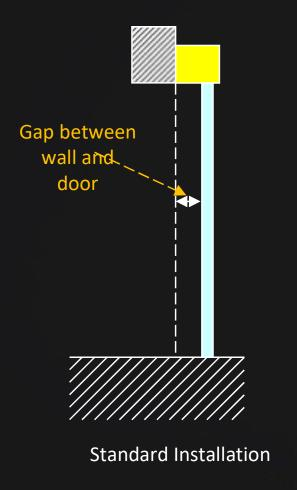


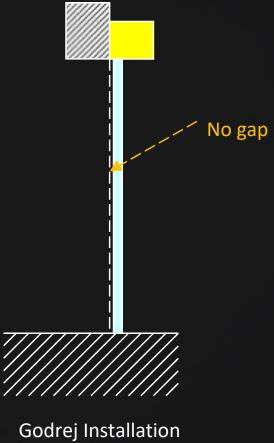
## **Technical Data for automatic sliding door -**

Technical Data	ST10S						
Length of operator	2000 mm	4000 mm	2000 mm	4000 mm	6000 mm		
Macel Name	ST10S	ST10D	ST20S	ST20D	ST20D - 6 m		
Max. Door Weight	180 kg	160 kg	180 kg	160 kg	160 kg		
Clear Passage Length	Max. 965 mm	Max. 1940 mm	Max. 965 mm	Max. 1940 mm	Max. 2930 mm		
Clear Passage Height	No Limit (but must consider door weight and door width) 2100 mm - 3000 mm						
Power Consumption	100 Watts						
Power Supply Factory	Set: 180 - 240V (110V; on demand)						
Open/Close Speed	(Door Weight: 7	'0 kg) Open Speed	135 mm/sec - 55	0 mm/sec			
Close Speed	75 mm/sec - 35	75 mm/sec - 350 mm/sec					
Open Hold Time	Max .999 seconds						
Power Failure	Adjustable: 1. No open 2. 100 mm open 3. Full open (option battery pack)						
Certifications	UL, ISO9001, C	UL, ISO9001, CE Lifecycle tests 1 million (1,000,000) cycling test pass					



## **Installation – Opening height requirement**







## Railing - Balustrade



## Railings











## Godrej Advantis Crystal



## **Advantis Crystal - Features**































# Advantis Crystal | Not just a lock but an advanced technology which has synergies with your current product offerings of gadgets and small appliances

Ability to register multiple passwords and RFIDs to ensure different accessibility to different people in the house.

Suitable for Glass door thickness between 8-12 mm.

Adjustable spy-code with ability to enter random number before or after your password in presence of strangers thereby maintaining secrecy

Twin mode with automatic and manual locking options

In case the battery is completely discharged external 9V battery can be used to operate the lock



Compatible with remote and video door phones for ease of operation

#### Multi alarm functionality

- Dead bolt alarm: When opening/closing the door if dead bolt doesn't operate properly 3 warning beeps will be emitted
- Anti-prank/break-in alarm: If an unregistered password/RFID is entered 5 times door will not operate for 1 minute with an alarm sound
- Low battery indication: a beep sound to alert you to replace batteries

Glass cutout not required in case of installation of Advantis crystal.

Privacy mode to disable opening of lock from outside



## Advantis | Three product offerings to be chosen from based on customer needs and preferences



Advantis Crystal

Suitable for glass doors in commercial and residential complexes



**Advantis Technosecure** 

Suitable for wooden and metal doors in commercial and residential complexes



**Advantis Biometric** 

Suitable for wooden and metal doors in commercial and residential complexes

## Hydraulic Door Patch



## **Hydraulic Door Patch - Features**



#### **Technical Data:**

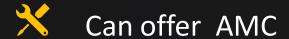
- > Product size: 182 x 80 x 42mm
- Maximum door weight: 100kg
- ➤ Power size: 3
- ➤ Mechanical hold open: 90°
- ➤ Maximum door opening angle: 170°
- ➤ Adjustable closing action: 170° to 15°
- ➤ Adjustable latching speed: 15° to 0°

Features :-	Benefits :-
No digging and cutting of floor required.	Provides quick and easy installation. Saves time.
Adjustable closing and latching speed.	Provides ease of closing as per user's requirement.
Mechanical hold open at 90 degrees.	Ensures complete opening of door without closing.
Thermostable hydraulic fluid to ensure smooth operation in any climatic condition.	Smooth and uninterrupted functioning in any climatic conditions (-10°C to +50°C).
SS304 cover plate for hydraulic patch.	Provides high corrosion resistance.
UL certified hydraulic patch with 100000 lifecycle tested.	Tested to world standards ensuring better product functionality.



### **Service – Key Differentiator**

### **Strong network to provide 24x7 customer service**










Sales Network present in more than 580 towns



### **Certifications**







ISO 9001 CE (Sliding Door)

3 million Cycling Test



